COMPANY UPDATE

22 June 2023



HBM Healthcare Investments

Switzerland

Other financials

Sustained portfolio acquisitions amid macro headwinds. TP cut to CHF 236.00 (from 270.00) / Add reiterated

Despite the weak market environment, 4 of HBM's portfolio companies were acquired by big pharma players at significant premiums. This allowed HBM to lock in an average exit multiple of 2.1x across those positions. Despite the strong operational performance, the near-term outlook for the sector remains cloudy due to the global macro headwinds (e.g. rising inflation and interest rates) which tend to punish small- and mid-cap stocks. With macro headwinds likely to persist in the near term, and with the IPO window for R&D-stage companies largely closed, we expect negative returns from HBM's portfolio in the short term.

- Highlights: The high-inflation and interest rate environment had a negative impact on the valuations of the portfolio, in some cases considerably (e.g. shares of Cathay declined by 40%). HBM's NAV fell by 7.4%, resulting in a loss of CHF 145.3mn. The costs for management fees and administration decreased to CHF 29.5mn (2021/22: CHF 37.7mn). With CHF 232mn the balance sheet remains strong, and HBM will return CHF 7.50/share to shareholders.
- Forecast changes: With net losses in 2022/23, and against the backdrop of a likely sticky inflation and interest rate environment, we are lowering our 2023-25E forecasts to reflect a more cautious stance towards the biotech sector in the short term. Key changes for 2023/24E include the reduction of the results from investment activities (-133.7%), net earnings (-187.5%) and NAV/share (-8.0%).
- TP cut to CHF 236.00 / Add reiterated: Our TP is based on the NAV development of HBM's investments. We keep our Add rating but lower the TP on the basis of a weak portfolio performance in the next 12 months given macro uncertainties. In the medium term, we expect HBM's portfolio to benefit from a market rebound with returns in the 10-15% p.a. (historical return of benchmark: 9.6% p.a.). HBM trades currently at a -18% discount to its NAV (historical average: -10%), thus offering an attractive entry point.

	2020/21	2021/22	2022/23	2023/24E	2024/25E
Sales (CHF mn)	911.3	-37.5	-116.5	-42.4	46.1
EBITDA (CHF mn)	752.9	-75.2	-146.1	-70.4	18.0
EBIT reported (CHF mn)	752.9	-75.2	-146.1	-70.4	18.0
EBIT adjusted (CHF mn)	752.9	-75.2	-146.1	-70.4	18.0
Net income (CHF mn)	750.4	-78.0	-145.3	-71.7	18.0
EPS reported (CHF)	108.30	-11.22	-20.98	-10.35	2.42
EPS adjusted (CHF)	108.31	-11.22	-20.98	-10.35	2.42
DPS (CHF)	7.72	12.51	9.70	7.50	6.93
Dividend yield (%)	2.8	3.8	4.9	3.8	3.5
P/E adjusted (x)	2.5	-	-	-	81.8
P/BV (x)	0.9	1.2	0.8	0.8	0.9
EV/Sales (x)	1.7	-59.2	-11.1	-31.6	28.8
EV/EBITDA (x)	2.1	-29.5	-8.8	-19.0	73.6
EV/EBIT (x)	2.1	-29.5	-8.8	-19.0	73.6
Net debt/EBITDA (x)	-0.4	1.0	0.6	0.4	-2.5

Source: Company data, Baader Helvea Equity Research

Add (prev. Add)

Closing price as of 21-Jun-23	CHF 198.00
High/Low (12M)	275.00/192.20
Target price (prev. CHF 270.00)	CHF 236.00
Upside to target price (%)	19.2
Expected dividend yield (%)	3.8
Total return potential (%)	23.0

Reuters/Bloomberg	HBMN.S/HBMN SE
Avg. daily turnover (CHF mn)	0.66
Free float (%)	82.9
Market cap. (CHF mn)	1,371
No. of shares issued (mn)	6.9
Events	
Annual general meeting	May-2024
1Q	21-Jul-2023
Shareholders	Nogra Pharma Invest 15.81%

Price relative to Index



Performance (%)	1M	3M	6M
Absolute	-0.8	-4.6	-0.5
rel. SPI	2.8	-8.8	-6.6
rel. STOXX Europe 600	1.7	-6.9	-6.4
rel. SXXP Financial Serv.	1.8	-5.1	-4.2

Changes in estimates

CHF mn	2023/24E Prev.	Delta (%)	2024/25E Prev.	Delta (%)
Sales	125.7	-133.7	141.9	-67.5
EBIT adj.	84.7	-183.1	99.3	-81.8
EPS adj. (CHF)	11.80	-187.7	13.90	-82.6
DPS (CHF)	9.99	-24.9	10.29	-32.7

Analyst: Leonildo Delgado, Ph.D. +41 43 388 9226 LDelgado@helvea.com

COMPANY UPDATE

/BAADER /

HBM Healthcare Investments

INVESTMENT STORY

HBM Healthcare is a Swiss-based, permanent capital, healthcare-dedicated investment vehicle to invest in both private and public companies. The fund was founded in 2001 and has been listed in the SIX Swiss Exchange since 2008. For the last 5Y and 10Y, HBM's portfolio delivered total returns of 12.9% and 18.1% p.a., respectively. In the same period, the Nasdaq Biotechnology Index (NBI, benchmark) lagged significantly behind with only 3.9% and 9.6% p.a., respectively. The last 12 months, however, saw HBM's portfolio underperform (-7.8%) the benchmark (-1.1%) due to macroeconomic headwinds (e.g. rising inflation and interest rates) which tend to punish small- and mid-cap stocks. With macro headwinds likely to persist in the near term, and with the IPO window for R&D-stage companies largely closed, we expect negative returns from HBM's portfolio in the short term. In the medium to long term, we expect the portfolio to benefit from the market rebound.

- Biotech sector: While investors' sentiment towards the biotech sector is currently low, the fundamentals remain intact. On the supply side, scientific innovation continues to drive the performance of successful biotech companies. On the demand side, regardless of where we are in the economic cycle, people continue to get sick and continue to prioritize their health over most discretionary and luxury spending. "Big pharma" companies must continually replenish their pipeline through internal (R&D) and external (M&A) investment to ensure future prospects as patent protection on existing drugs expire. With small- and mid-cap biotech valuations on the fall, this only makes M&A more attractive to the larger-cap players. Therefore, upticks in M&A are likely to serve as a key catalyst for the wider biotech sector.
- Portfolio updates: Despite the weak market environment, 4 of HBM's portfolio companies were acquired by big pharma players at significant premiums. This allowed HBM to lock in an average exit multiple of 2.1x on those positions: 1) Turning Point (USD 4.1bn, 2.0x), 2) Sierra Oncology (CHF 1.9bn, 2.2x), 3) ChemoCentryx (USD 3.7bn, 1.9x) and 4) Biohaven (11.6bn, 2.4x). Furthermore, HBM also reported 2 IPOs (Mineralys and Acrivon) from private companies in the portfolio. With CHF 232mn in cash and cash equivalents at the end of the reporting period, HBM intends to return CHF 7.50 (3.5% yield) per share to shareholders, free of withholding tax.
- We updated our model following the release of the full year 2022/23 results. With net losses of CHF 145.3mn driven primarily by the underperformance of the public equities portfolio, and against the backdrop of a likely sticky inflation and interest rate environment, we are lowering our 2023-25E forecasts to reflect a more cautious stance towards the biotech sector in the short term. Key changes for 2023/24E include the reduction of the results from investment activities (-133.7%), net earnings (-187.5%) and NAV/share (-8.0%).
- **TP cut to CHF 236.00 / Add reiterated:** Our TP is based on the NAV development of HBM's investments. We lower our TP on the basis of our expectations of a low (negative in 2023/24E) return of the portfolio in the short term given macro uncertainties. In the medium to long term, we expect the portfolio to deliver between 10-15% p.a. (historical returns of the benchmark: 9.6% p.a.).

COMPANY UPDATE

/BAADER /

HBM Healthcare Investments

ESTIMATE CHANGES

We updated our model following the release of the full year 2022/23 results. With net losses of CHF 145.3mn driven primarily by the underperformance of the public equities portfolio, and against the backdrop of a likely sticky inflation and interest rate environment, we are lowering our 2023-25E forecasts to reflect a more cautious stance towards the biotech sector in the short term. Key changes for 2023/24E include the reduction of the results from investment activities (-133.7%), net earnings (-187.5%) and NAV/share (-8.0%).

Key figures 2022/23 vs. Baader Helvea expectations

CHF mn	2022/23					
	Actual	Baader (E)	Diff. (%)			
Results from investment activities	-116.5	-107.5	-7.8			
Management fee	-27.0	-27.3	1.1			
Performance fee	-1.5	0.0	-100.0			
Net results	-145.3	-138.6	-4.6			
EPS (CHF)	-21.0	-19.9	-4.9			
DPS (CHF)	9.7	9.7	-0.1			
NAV per share (CHF)	255.0	255.9	0.3			

Source: Company data, Baader Helvea Equity Research

Earnings forecast changes

CHF mn		2023/24E 2024/25E		2025/26E					
	Prev.	New	Diff. (%)	Prev.	New	Diff. (%)	Prev.	New	Diff. (%)
Results from investment activities	125.7	-42.4	n.m.	141.9	46.1	-67.5	n.m.	n.m.	n.m.
Management fee	-27.3	-27.0	-1.1	-27.3	-27.0	-1.1	-27.3	-27.0	-1.1
Performance fee	-12.6	0.0	-100.0	-14.2	0.0	-100.0	-26.5	0.0	-100.0
Net results	82.0	-71.7	n.m.	96.6	16.7	-82.7	207.6	101.7	-51.0
EPS (CHF)	11.8	-10.4	n.m.	13.9	2.4	-82.6	29.9	14.7	-50.8
DPS (CHF)	10.0	7.5	-24.9	10.3	6.9	-32.7	10.6	6.9	-34.6
NAV/share (CHF)	257.7	237.1	-8.0	261.3	232.6	-11.0	280.6	240.4	-14.3

Source: Baader Helvea Equity Research

COMPANY UPDATE

/BAADER /

HBM Healthcare Investments

SECTOR TRENDS

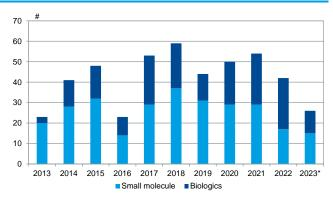
While the sentiment towards the biotech sector is likely to remain low in the near term, the medium- and long-term prospects are positive. We also believe that HBM Healthcare is well-positioned to capitalize on the eventual rebound. The key arguments that support our rerating thesis include: 1) the number of novel drug approvals is already ahead of 2022's pace, driven by small biotech companies. The level of scientific innovation will continue to drive the performance of successful biotech companies. 2) After years of strong performance (ending in 2020), the biotech sector reached the bottom in 2022 – the market cap-weighted Nasdaq Biotechnology Index (captures large caps) and the equal weight SPDR S&P Biotech ETF (captures small caps) registered losses of -10.9% and -25.9%, respectively. We believe, therefore, that the current levels provide a low hurdle rate for future performance.

3) Currently, a record number (39%) of small US-based biotech companies are trading below their cash balance.

26 FDA approvals so far in 2023

11 Biologics approved so far in 2023





Source: Biotechnology Innovation Organization (BIO), FDA.gov, Baader Helvea Equity Research

The biotech market reached an historical bottom in 2022



^{*} As of 20-Jun-2023 Nasdaq Biotechnology Index (NBI), SPDR S&P Biotech ETF (XBI) Source: Refinitiv, Baader Helvea Equity Research

4 22 June 2023

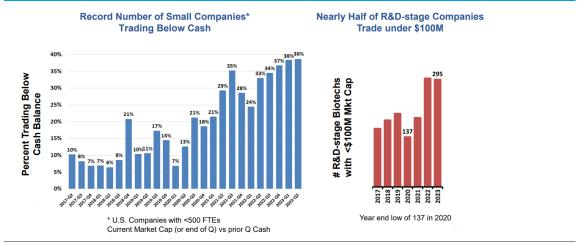
^{*} As of 01-Jun-2023

COMPANY UPDATE

/BAADER /

HBM Healthcare Investments

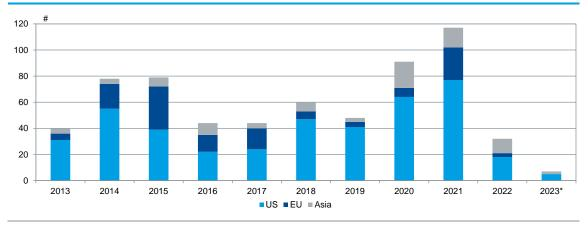
39% of small biotech companies trade under cash balance



^{*} As of 01-Jun-2023

Source: Biotechnology Innovation Organization (BIO), Factset

IPO market largely closed (ex-US)



^{*} As of 01-Jun-2023

Source: Biotechnology Innovation Organization (BIO), SEC, NASDAQ, Pitchbook, BCIQ

COMPANY UPDATE

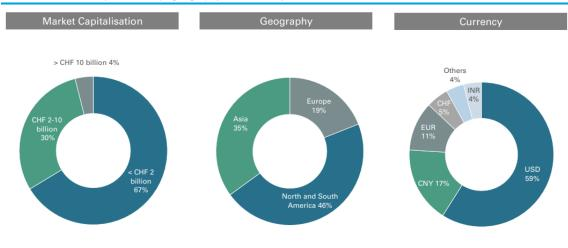
BAADER /

HBM Healthcare Investments

PORTFOLIO OVERVIEW

HBM's portfolio is primarily focused on biotech companies with market cap below CHF 2bn. The global orientation is biased towards the U.S., but with increasing allocation to emerging markets such as China. While the risk profile of mid- and small-cap companies is high, HBM relies on two key elements to mitigate those risks: **1)** a team of experienced professionals with track record in assessing clinical development risks; **2)** a private equities portfolio, where HBM can claim Board presence.

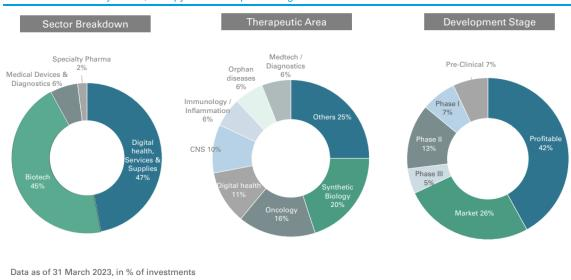
Portfolio breakdown by market cap, geography and currency



Data as of 31 March 2023, in % of investments, currency in % of total assets

Source: Company data

Portfolio breakdown by sector, therapy and development stage



Source: Company data

Asset allocation

Of the total assets of just under CHF 2bn (as of 31-Mar-2023), 35% is invested in private companies, 43% in public companies (thereof 26% formerly private companies), 9% in funds and 1% in other assets. The share of cash and cash equivalents stands at 12%.

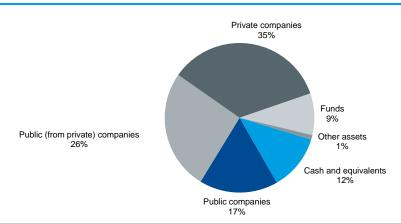
6 22 June 2023

COMPANY UPDATE



HBM Healthcare Investments

Allocation of assets



Source: Company data

Largest investments

Company	Stage	Ticker	Mkt Cap (CHF mn)	Ownership (%)	Book value (CHF mn)	NAV (%)	Core business
Cathay Biotech	Profitable (688065 CH	4,791	7.1	333.0	18.9	Synthetic biology (long chain diacids, carbohydrates, special enzymes, green nylon)
Swixx BioPharma	Market	Private	625	26.3	164.2	9.3	Full representation of biopharma companies in central and eastern Europe
Harmony Biosciences	Profitable	HRMY	1,783	3.6	64.2	3.6	Drug for the treatment of narcolepsy (with and without cataplexy)
Neurelis	Market	Private	492	10.5	51.5	2.9	Nasal spray for the treatment of epileptic seizures
Fangzhou (Jianke)	Market	Private	948	5.4	50.9	2.9	China's leading B2C SmartCare service platform
ConnectRN	Market	Private	239	20.0	47.6	2.7	Provider of the nurse-centric staffing app in the US
Mineralys Therapeutics	Phase 2	MLYS	586	7.1	41.6	2.4	Developing therapies for the treatment of uncontrolled and resistant hypertension
Argenx	Market	ARGX	18,591	0.2	37.3	2.1	Drugs for the treatment of severe autoimmune diseases (MG, ITP, PV & PF, CIPD)
Seagen	Profitable	SGEN	34,748	<0.1	27.8	1.6	Antibody-based therapies for the treatment of cancer
FarmaLatam	Market	Private	53	45.9	24.1	1.4	Leading technological platform in Latin America for home healthcare
NiKang Therapeutics	Phase 1/2	Private	435	5.3	23.1	1.3	Developing small molecule oncology medicines (eg HIF2a inhibition)
Numab Therapeutics	Phase 1	Private	288	7.7	22.1	1.3	Developing bispecific antibodies for cancer and inflammation

Source: Company data, Baader Helvea Equity Research

COMPANY UPDATE



HBM Healthcare Investments

Major gains/losses during the reporting period

The portfolio of private companies contributed with net gains of CHF 8.3mn. Fangzhou (Jianke) was the biggest contributor (CHF 32.7mn) due to financing rounds in preparation for a planned IPO in Hong Kong. Another key contributor was Swixx BioPharma – with its growth in sales and profit in FY22, the company decided to return some cash to shareholders. This led to an appreciation of HBM's investment by CHF 19.6mn.

The portfolio of public companies recorded a net decline in valuation of CHF 139.8mn. The major gains resulted from the acquisitions of Turning Point (CHF 40.5mn), ChemoCentryx (CHF 21.5mn), Biohaven Pharmaceuticals (CHF 20.1mn) and Sierra Oncology (CHF 15.9mn). Additionally, the IPO of the ex-private company Mineralys (CHF 24.6mn) also contributed to total gains. The main "single-company losses" came from Cathay Biotech (CHF 97.9mn), followed by Y-mAbs Therapeutics (CHF 24.0mn).

Acquisition of HBM's portfolio companies during the financial period 2022/23

	Date	Acquirer	Acq. price (USD bn)	Acq. price (USD)	HBM's invest. (USD mn)	Exit mult. for HBM
Turning Point Therapeutics	2022	Bristol Myers	4.1	76.0	70.0	2.0x
ChemoCentryx	2022	Amgen	3.7	52.0	29.9	1.9x
Biohaven Pharmaceuticals	2022	Pfizer	11.6	148.5	49.5	2.4x
Sierra Oncology	2022	GSK	1.9	55	18.4	2.2x

Source: Company data, Baader Helvea Equity Research

COMPANY UPDATE

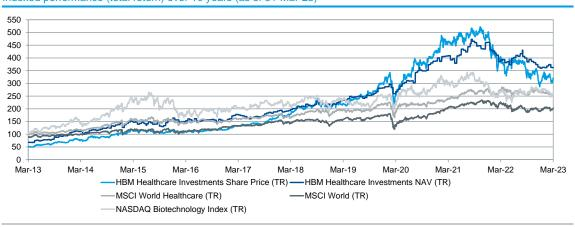


HBM Healthcare Investments

HISTORICAL PERFORMANCE

Over the years, HBM's net asset value (including dividends) consistently outperformed its benchmark Nasdaq Biotechnology Index (NBI). For the last 10 years, for example, HBM's NAV delivered a total return of 18.1% p.a., ahead of only 9.6% p.a. from the benchmark. The last 12 months have seen the fund's NAV and shares underperform due to macroeconomic headwinds.

Indexed performance (total return) over 10 years (as of 31-Mar-23)



Source: Company data, Bloomberg, Baader Helvea Equity Research

Total return annualized (as of 31-Mar-23)

%	1 year*	3 years	5 years	10 years
HBM Healthcare Share (TR)	-19.6	+7.5 p.a.	+12.2 p.a.	+20.1 p.a.
HBM Healthcare NAV (TR)	-7.8	+10.6 p.a.	+12.9 p.a.	+18.1 p.a.
Nasdaq Biotech Index (TR)	-1.1	+5.5 p.a.	+3.9 p.a.	+9.6 p.a.
MSCI World Healthcare (TR)	-4.6	+10.6 p.a.	+9.2 p.a.	+10.0 p.a.
MSCI World (TR)	-7.9	+14.3 p.a.	+7.1 p.a.	+8.4 p.a.

^{*} Performance between 01-Apr-2022 and 31-Mar-2023

Source: Company data, Bloomberg, Baader Helvea Equity Research

The market cap-weighted Nasdaq Biotechnology Index is not the best comparator for HBM's performance because it is primarily a barometer on the health of large-cap biotech stocks. We prefer the equal weight SPDR S&P Biotech ETF (XBI), which best captures small- and midcap stocks. Between 01-Apr-2022 and 31-Mar-2023, the XBI returned -18.3% (Source: Refinitiv Eikon), in-line with HBM's share price performance in the same period.

Private and ex-private equity positions are the biggest contributors to NAV gains

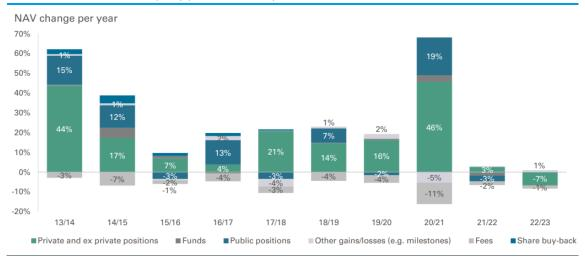
Despite the risks associated with investing in privately-held, and often illiquid companies, HBM's impressive performance over the years is a testament to the manager's expertise and competence. In fact, what sets HBM apart relative to its peers (e.g. BB Biotech), which are solely focused on public markets, is HBM's ability to pivot its allocation to public and private markets at any given time depending on where it sees the most attractive investments. The portfolio mix also contributes to reducing the volatility of the NAV in times of global economic headwinds. Private markets are relatively opaque compared to public markets as a result of longer holding periods, less frequent valuations and financial performance reporting, and a lack of observable market prices.

COMPANY UPDATE



HBM Healthcare Investments

Contribution to net asset value (NAV) (as of March 2023)



Source: Company data

HBM has been investing in private companies for over 20 years, and its strategy has been validated by over 65 trade sales or IPOs since 2010.

Portfolio highlights over the last 3 years



Source: Company data

10 22 June 2023

COMPANY UPDATE



HBM Healthcare Investments

Peer comparison

Profile comparison: HBM Healthcare vs. BB Biotech

	HBM Healthcare	BB Biotech
Recommendation	Add	Add
Last closing price (CHF)	198.00	41.80
Target price (CHF)	236.00	47.70
Upside to target price (%)	19	14
Listing	2008	1993
Year end	31-Mar	31-Dec
Investment Manager	HBM Partners	Bellevue Asset Management
Private equity allocation (%)	35	1
Market cap (CHF bn)	1.4	2.3
Current Premium to NAV (%)	-18	+1
Total share return 5Y (% p.a.)	12.2	2.6
Total share return 10Y (% p.a.)	20.1	16.7
Total NAV return 5Y (% p.a.)	12.9	2.1
Total NAV return 10Y (% p.a.)	18.1	12.4
Holdings	~80	20-35
Management fees	0.75% net assets + 0.75% mkt cap	All-in 1.1%
Performance fees	15% of increase in NAV above high water when increase > 5%	All-in 1.1%

Source: Company data, Baader Helvea Equity Research

HBM Healthcare is our preferred pick when compared to its local peer BB Biotech (Add rating, TP CHF 47.7). BB Biotech is a CHF 3.2bn Swiss-listed investment company that takes a highly concentrated approach, investing into 20-35 small and mid-cap companies and typically holding them for the longer term. This approach has generated strong returns over the last decade (shares: +16.7% p.a., NAV: 12.4% p.a.). However, with the SMID cap biotech sell-off and a number of BION's core larger-cap holdings falling, BB Biotech's approach has led to a sustained period of underperformance. We calculate BB Biotech has been underperforming the benchmark

on a one-, three- and five-year view and thus cannot justify its historically share-to-NAV premium of 14%.

Annualized performance

%	1Y	3Y	5Y	10Y	ITD
Share	-17.4	5.8	2.6	16.7	12.6
NAV	-8.6	6.8	2.1	12.4	11.8
Benchmark (NBI)	1.8	7.9	7.5	11.8	11.0

Source: BB Biotech factsheet (Mar-2023)

COMPANY UPDATE

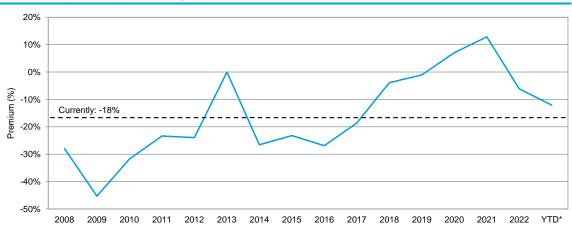


HBM Healthcare Investments

SHARE-TO-NAV PREMIUM

HBM's trades currently at a discount of -18%. The fact that 39% of small US-biotech companies are reportedly trading below their cash balance might explain HBM's large deviation from its historical average discount of 10%.

Share-to-NAV premium (annual averages)



^{*} As of 31-Mar-2023

Source: Company data, Baader Helvea Equity Research

Historical share-to-NAV premium (discount)

10Y	-9.8%
5Y	-0.5%
3Y	0.4%
1Y	-9.1%
YTD*	-12.1%
Peak	12.8%
Current	-17.9%
Current Trough	-26.9%

^{*} As of 31-Mar-2023

Source: Company data, Bloomberg, Baader Helvea Equity Research

12

COMPANY UPDATE

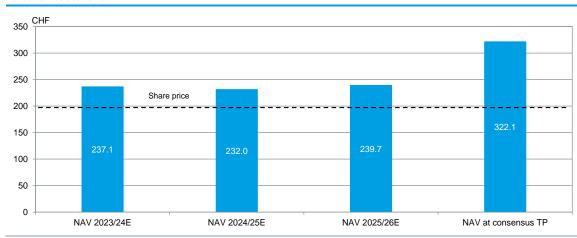


HBM Healthcare Investments

VALUATION

TP cut to CHF 236.00 (from CHF 270.00) / Add reiterated

Valuation cascade for HBM



Source: Baader Helvea Equity Research

Our TP is the average NAV between 2023/24E and 2025/26E

Our forecast of the NAV assumes: 1) portfolio performance is driven by the public companies in it, i.e. the value of private companies and funds is kept unchanged over the time; 2) a low (negative in 2023/24E) return of the portfolio in the short term given macro uncertainties. In the medium to long term, we expect the portfolio to deliver between 10-15% p.a. (historical returns of the benchmark: 9.6% p.a.); 3) cash and cash equivalents at around 8% of total assets.

Net asset value-based valuation of HBM Healthcare

CHF mn	2020/21	2021/22	2022/23	2023/24E	2024/25E	2025/26E
Cash	429.2	223.7	232.0	130.7	143.4	156.0
Other assets	38.5	28.1	21.0	21.0	21.0	21.0
Private companies	446.2	614.3	672.0	672.0	672.0	672.0
Funds	216.6	175.9	174.1	174.1	174.1	174.1
Public companies	1,404.2	1,130.2	847.0	774.7	730.8	771.8
Liabilities	385.4	190.2	181.3	131.3	131.3	131.3
Net asset value (NAV)	2,149.2	1,982.0	1,764.9	1,641.2	1,609.9	1,663.6
Shares outstanding (mn)	7.0	6.9	6.9	6.9	6.9	6.9
NAV/share (CHF)	309.2	285.6	255.0	237.1	232.0	239.7
TP = avg. 2023-25E (CHF)						236.3

Source: Company data, Baader Helvea Equity Research

Consensus sees an average upside potential of 30% for the portfolio of public companies

We show below our valuation of the public equities portfolio based on consensus. We use consensus target prices whenever five or more analysts cover the stock. Otherwise, we take the share price of the last trading day. Among the disclosed positions, consensus expects an average share price appreciation of 30%. Of note, 60% of the value calculated by consensus comes from ex-private companies.

COMPANY UPDATE



HBM Healthcare Investments

Consensus-based valuation of the public equities portfolio

	Securities (%)	Securities (#)	Book value (CHF mn)	Cons. TP (CHF)	Value at TP (CHF mn)	Upside (%)
Ex-private						
CATHAY BIOTECH 'A'	39.3	41,455,116.0	333.0	7.0	289.2	-13
HARMONY BIOSCIENCES HLDG	7.6	2,147,943.0	64.2	56.5	121.3	89
MINERALYS THERAPEUTICS	4.9	2,905,606.0	41.6	34.6	100.6	141
PACIRA BIOSCIENCES	2.0	451,324.0	16.9	54.7	24.7	46
Y MABS THERAPEUTICS	1.8	3,297,800.0	15.1	10.9	36.0	138
MONTE ROSA THERAPEUTICS	1.2	1,464,740.0	10.4	18.7	27.4	162
ACRIVON THERAPEUTICS	0.8	568,403.0	6.6	21.4	12.2	84
LONGBOARD PHARMACEUTICALS	0.7	1,658,023.0	6.1	14.6	24.2	297
Others	2.1		18.1		18.1	
Other public						
SEAGEN	3.3	150,000.0	27.8	208.6	31.3	13
ARGENX SPN.ADR 1:1	2.2	55,000.0	18.8	418.1	23.0	23
ARGENX (BER)	2.2	55,000.0	18.6	445.9	24.5	32
NATERA	1.7	290,948.0	14.8	65.1	18.9	28
BIOINVENT INTL.	1.6	5,050,000.0	13.2	1.7	8.7	-34
Zymeworks	1.5	1,499,259.0	12.4			
INSMED	1.4	750,000.0	11.7	34.6	26.0	122
BIOMEA FUSION	1.3	375,000.0	10.6	36.4	13.7	28
BEIGENE	1.2	700,000.0	10.6	2.7	1.9	-82
TRAVERE THERAPEUTICS	1.2	500,000.0	10.3	27.3	13.7	33
ROCKET PHARMACEUTICALS	1.2	650,790.0	10.2	45.5	29.6	190
SHN.MINDRAY BMED. ELTN. 'A'	1.2	240,000.0	10.0	54.7	13.1	32
BEIGENE ADS 1:13	1.2	50,000.0	9.9	288.7	14.4	46
CHINOOK THERAPEUTICS	1.1	450,000.0	9.5	31.0	13.9	46
COGENT BIOSCIENCES	1.1	947,776.0	9.4	19.1	18.1	94
MERUS NV	1.1	550,000.0	9.3	42.8	23.5	154
AUROBINDO PHARMA	1.1	1,604,630.0	9.3	7.3	11.8	27
VICORE PHARMA HOLDING	1.0	5,374,727.0	8.7	5.4	29.3	237
CYTOKINETICS	1.0	250,000.0	8.1	54.7	13.7	70
CELLDEX THERAPEUTICS	0.9	237,760.0	7.8	61.5	14.6	87
DISHMAN CARBOGEN AMCIS	0.9	5,560,116.0	7.7	1.8	10.1	31
LAURUS LABS	0.9	2,304,700.0	7.5	3.5	8.0	6
GUANGZHOU BAIYUNSHAN PHARM.HDG.'A'	0.9	2,609,000.0	7.4	4.4	11.5	56
ZEALAND PHARMA	0.8	225,000.0	6.8	38.4	8.6	27
HUTCHMED CHINA (HKG)	0.7	2,575,000.0	6.2	0.6	1.4	-77
VIRIDIAN THERAPEUTICS ORS	0.7	250,000.0	5.8	41.9	10.5	80
Others	6.2		52.7		52.7	
Total	100.0		847.0		1,100.2	30

Source: Company data, Refinitiv, Baader Helvea Equity Research

Net asset value (NAV) using consensus TP

CHF mn	
Cash	130.7
Other assets	21.0
Private companies	672.0
Funds	174.1
Public companies	1,100.2
Liabilities	131.3
Net asset value (NAV)	2,229.3
Shares outstanding (mn)	6.9
NAV/share (CHF)	322.1

Source: Refinitiv, Baader Helvea Equity Research

COMPANY UPDATE

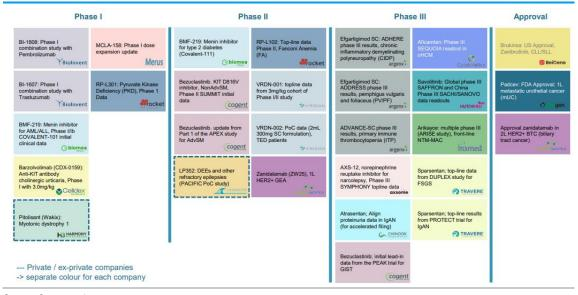


HBM Healthcare Investments

PORTFOLIO CATALYSTS

We show below the key catalysts expected across HBM's portfolio of public companies. A total of 7 Phase 1, 8 Phase 2 and 11 Phase 3 clinical readouts are expected, as well as 3 drug approvals. **Positive news flow from the portfolio are expected to trigger upsides in HBM's net asset value.**

Expected catalysts for 2023



Source: Company data

COMPANY UPDATE



HBM Healthcare Investments

CONSOLIDATED INCOME STATEMENT

		2018/19	2019/20	2020/21	2021/22	2022/23	2023/24E	2024/25E	2025/26E
Results from investment activities	CHF mn	263.4	232.5	911.3	-37.5	-116.5	-42.4	46.1	131.0
Change yoy	%	75.0	-11.7	291.9	n.m.	210.8	-63.7	n.m.	184.3
Management fee	CHF mn	-17.3	-20.5	-26.3	-34.9	-27.0	-27.0	-27.0	-27.0
Performance fee	CHF mn	-31.9	-24.7	-120.7	-1.7	-1.5	0.0	0.0	0.0
Personnel expenses	CHF mn	-3.8	-3.5	-10.3	-1.1	-1.1	-1.1	-1.1	-1.1
Other operating expenses	CHF mn	-1.5	-1.3	-1.1	0.0	0.0	0.0	0.0	0.0
OpEx	CHF mn	-54.5	-50.0	-158.4	-37.7	-29.5	-28.1	-28.1	-28.1
Change yoy	%	58.7	-8.3	217.0	-76.2	-21.7	-5.0	0.0	0.0
EBIT	CHF mn	208.9	182.6	752.9	-75.2	-146.1	-70.4	18.0	103.0
Finance results	CHF mn	-2.4	-2.4	-2.5	-2.7	0.8	-1.3	-1.3	-1.3
EBT	CHF mn	206.6	180.1	750.4	-78.0	-145.3	-71.7	16.7	101.7
Growth	%	81.5	-12.8	316.6	-110.4	86.4	-50.6	-123.3	507.7
Net results	CHF mn	206.6	180.2	750.4	-78.0	-145.3	-71.7	16.7	101.7
Change yoy	%	181.5	87.2	416.5	-10.4	186.4	49.4	-23.3	607.7
Per share data									
EPS	CHF	30.0	26.1	108.3	-11.2	-21.0	-10.4	2.4	14.7
Change yoy	%	81.1	-13.0	315.3	n.m.	87.0	-50.6	n.m.	507.7
DPS	CHF	7.0	7.5	7.7	12.5	9.7	7.5	6.9	6.9
Change yoy	%	19.6	6.7	3.0	62.0	-22.4	-22.7	-7.6	0.0
NAV/share	CHF	189.8	208.5	309.2	285.6	255.0	237.1	232.6	240.4
Change yoy	%	13.9	9.9	48.3	-7.7	-10.7	-7.0	-1.9	3.3

Source: Company data, Baader Helvea Equity Research

COMPANY UPDATE



HBM Healthcare Investments

CONSOLIDATED BALANCE SHEET

	2019/10	2010/20	2020/24	2021/22	2022/22	2022/24E	2024/255	2025/26E
0115								
CHF mn	268.4	224.2	429.2	223.7	232.0	130.7	143.4	156.0
CHF mn	0.6	0.2	0.2	0.0	0.0	0.0	0.0	0.0
CHF mn	32.2	15.5	38.3	28.1	21.0	21.0	21.0	21.0
CHF mn	1,230.4	1,336.3	2,067.0	1,920.5	1,693.1	1,620.7	1,576.8	1,617.9
CHF mn	1,531.6	1,576.2	2,534.6	2,172.3	1,946.1	1,772.5	1,741.2	1,794.9
CHF mn	37.4	29.4	132.0	2.8	2.9	2.9	2.9	2.9
CHF mn	191.6	99.6	99.8	148.9	149.2	99.2	99.2	99.2
CHF mn	0.0	17.2	153.6	38.5	29.1	29.1	29.1	29.1
CHF mn	1,302.6	1,430.1	2,149.2	1,982.0	1,764.9	1,641.2	1,609.9	1,663.6
CHF mn	1,531.6	1,576.2	2,534.6	2,172.3	1,946.1	1,772.5	1,741.2	1,794.9
CHF mn	-76.8	-124.6	-329.4	-74.8	-82.8	-31.5	-44.2	-56.8
%	-5.9	-8.7	-15.3	-3.8	-4.7	-1.9	-2.7	-3.4
%	41.0	36.1	34.0	25.2	26.3			
%	54.6	42.8	44.3	30.1	31.3			
CHF mn	1,302.6	1,430.1	2,149.2	1,982.0	1,764.9	1,641.2	1,609.9	1,663.6
CHF mn	1,531.6	1,576.2	2,534.6	2,172.3	1,946.1	1,772.5	1,741.2	1,794.9
%	85.0	90.7	84.8	91.2	90.7	92.6	92.5	92.7
%	15.9	12.6	34.9	-3.9	-8.2	-4.4	1.0	6.1
	CHF mn % % % CHF mn CHF mn %	CHF mn 0.6 CHF mn 32.2 CHF mn 1,230.4 CHF mn 1,531.6 CHF mn 191.6 CHF mn 0.0 CHF mn 1,302.6 CHF mn -76.8 % -5.9 % 41.0 % 54.6 CHF mn 1,531.6 CHF mn 1,531.6 % 85.0	CHF mn 268.4 224.2 CHF mn 0.6 0.2 CHF mn 32.2 15.5 CHF mn 1,230.4 1,336.3 CHF mn 1,531.6 1,576.2 CHF mn 37.4 29.4 CHF mn 191.6 99.6 CHF mn 0.0 17.2 CHF mn 1,302.6 1,430.1 CHF mn -76.8 -124.6 % -5.9 -8.7 % 41.0 36.1 % 54.6 42.8 CHF mn 1,302.6 1,430.1 CHF mn 1,531.6 1,576.2 % 85.0 90.7	CHF mn 268.4 224.2 429.2 CHF mn 0.6 0.2 0.2 CHF mn 32.2 15.5 38.3 CHF mn 1,230.4 1,336.3 2,067.0 CHF mn 1,531.6 1,576.2 2,534.6 CHF mn 37.4 29.4 132.0 CHF mn 191.6 99.6 99.8 CHF mn 0.0 17.2 153.6 CHF mn 1,302.6 1,430.1 2,149.2 CHF mn 1,531.6 1,576.2 2,534.6 CHF mn -76.8 -124.6 -329.4 % -5.9 -8.7 -15.3 % 41.0 36.1 34.0 % 54.6 42.8 44.3 CHF mn 1,531.6 1,576.2 2,534.6 CHF mn 1,531.6 1,576.2 2,534.6	CHF mn 268.4 224.2 429.2 223.7 CHF mn 0.6 0.2 0.2 0.0 CHF mn 32.2 15.5 38.3 28.1 CHF mn 1,230.4 1,336.3 2,067.0 1,920.5 CHF mn 1,531.6 1,576.2 2,534.6 2,172.3 CHF mn 37.4 29.4 132.0 2.8 CHF mn 191.6 99.6 99.8 148.9 CHF mn 0.0 17.2 153.6 38.5 CHF mn 1,302.6 1,430.1 2,149.2 1,982.0 CHF mn 1,531.6 1,576.2 2,534.6 2,172.3 CHF mn -76.8 -124.6 -329.4 -74.8 % -5.9 -8.7 -15.3 -3.8 % 41.0 36.1 34.0 25.2 % 54.6 42.8 44.3 30.1 CHF mn 1,302.6 1,430.1 2,149.2 1,982.0 CHF	CHF mn 268.4 224.2 429.2 223.7 232.0 CHF mn 0.6 0.2 0.2 0.0 0.0 CHF mn 32.2 15.5 38.3 28.1 21.0 CHF mn 1,230.4 1,336.3 2,067.0 1,920.5 1,693.1 CHF mn 1,531.6 1,576.2 2,534.6 2,172.3 1,946.1 CHF mn 37.4 29.4 132.0 2.8 2.9 CHF mn 191.6 99.6 99.8 148.9 149.2 CHF mn 0.0 17.2 153.6 38.5 29.1 CHF mn 1,302.6 1,430.1 2,149.2 1,982.0 1,764.9 CHF mn 1,531.6 1,576.2 2,534.6 2,172.3 1,946.1 CHF mn -76.8 -124.6 -329.4 -74.8 -82.8 % -5.9 -8.7 -15.3 -3.8 -4.7 % 41.0 36.1 34.0 25.2 26.3 <	CHF mn 268.4 224.2 429.2 223.7 232.0 130.7 CHF mn 0.6 0.2 0.2 0.0 0.0 0.0 CHF mn 32.2 15.5 38.3 28.1 21.0 21.0 CHF mn 1,230.4 1,336.3 2,067.0 1,920.5 1,693.1 1,620.7 CHF mn 1,531.6 1,576.2 2,534.6 2,172.3 1,946.1 1,772.5 CHF mn 37.4 29.4 132.0 2.8 2.9 2.9 CHF mn 191.6 99.6 99.8 148.9 149.2 99.2 CHF mn 0.0 17.2 153.6 38.5 29.1 29.1 CHF mn 1,302.6 1,430.1 2,149.2 1,982.0 1,764.9 1,641.2 CHF mn 1,531.6 1,576.2 2,534.6 2,172.3 1,946.1 1,772.5 CHF mn -76.8 -124.6 -329.4 -74.8 -82.8 -31.5 % <t< td=""><td>CHF mn 268.4 224.2 429.2 223.7 232.0 130.7 143.4 CHF mn 0.6 0.2 0.2 0.0 0.0 0.0 0.0 CHF mn 32.2 15.5 38.3 28.1 21.0 21.0 21.0 CHF mn 1,230.4 1,336.3 2,067.0 1,920.5 1,693.1 1,620.7 1,576.8 CHF mn 1,531.6 1,576.2 2,534.6 2,172.3 1,946.1 1,772.5 1,741.2 CHF mn 37.4 29.4 132.0 2.8 2.9 2.9 2.9 CHF mn 191.6 99.6 99.8 148.9 149.2 99.2 99.2 CHF mn 0.0 17.2 153.6 38.5 29.1 29.1 29.1 CHF mn 1,302.6 1,430.1 2,149.2 1,982.0 1,764.9 1,641.2 1,609.9 CHF mn -76.8 -124.6 -329.4 -74.8 -82.8 -31.5 -44.2</td></t<>	CHF mn 268.4 224.2 429.2 223.7 232.0 130.7 143.4 CHF mn 0.6 0.2 0.2 0.0 0.0 0.0 0.0 CHF mn 32.2 15.5 38.3 28.1 21.0 21.0 21.0 CHF mn 1,230.4 1,336.3 2,067.0 1,920.5 1,693.1 1,620.7 1,576.8 CHF mn 1,531.6 1,576.2 2,534.6 2,172.3 1,946.1 1,772.5 1,741.2 CHF mn 37.4 29.4 132.0 2.8 2.9 2.9 2.9 CHF mn 191.6 99.6 99.8 148.9 149.2 99.2 99.2 CHF mn 0.0 17.2 153.6 38.5 29.1 29.1 29.1 CHF mn 1,302.6 1,430.1 2,149.2 1,982.0 1,764.9 1,641.2 1,609.9 CHF mn -76.8 -124.6 -329.4 -74.8 -82.8 -31.5 -44.2

Source: Company data, Baader Helvea Equity Research

COMPANY UPDATE

/BAADER /

HBM Healthcare Investments

CASH FLOW STATEMENT

		2018/19	2019/20	2020/21	2021/22	2022/23	2023/24E	2024/25E	2025/26E
Management fee paid	CHF mn	-17.3	-20.5	-26.3	-34.9	-27.0	-27.0	-27.0	-27.0
Performance fee for previous reporting period paid	CHF mn	-17.0	-33.9	-26.3	-128.8	0.0	0.0	0.0	0.0
Expenses paid (personnel and other operating expenses)	CHF mn	-2.8	-3.5	-2.8	-3.4	-2.6	-1.1	-1.1	-1.1
Net cash from operating activities	CHF mn	-37.1	-58.0	-55.4	-167.1	-29.5	-28.1	-28.1	-28.1
Interest and dividend payments received	CHF mn	0.7	4.1	0.4	3.4	16.0	0.0	0.0	0.0
Net sale/purchase of investments	CHF mn	176.8	95.8	222.7	97.4	89.0	30.0	90.0	90.0
Payments received from milestones	CHF mn	10.2	29.7	4.0	11.8	0.8	0.0	0.0	0.0
Net cash flow from financial instruments for currency hedging	CHF mn	0.0	0.0	19.1	-4.0	10.3	0.0	0.0	0.0
Net cash flow from financial instruments for market hedging	CHF mn	-48.4	-48.8	45.2	-95.7	0.0	0.0	0.0	0.0
Net change of other financial instruments	CHF mn	-4.1	7.6	1.7	0.9	2.5	0.0	0.0	0.0
Net cash from investing activities	CHF mn	135.2	88.5	293.1	13.7	118.7	30.0	90.0	90.0
Interest paid	CHF mn	-2.2	-2.2	-2.3	-2.4	-2.4	0.0	0.0	0.0
Financial result	CHF mn	0.0	0.0	0.0	0.0	0.0	-1.3	-1.3	-1.3
Redemption of financial liabilities	CHF mn	0.0	0.0	0.0	-50.0	0.0	0.0	0.0	0.0
Issuance of financial liabilities	CHF mn	0.0	0.0	0.0	98.9	0.0	0.0	0.0	0.0
Total cash distributions to shareholders	CHF mn	-48.4	-51.8	-53.5	-87.0	-67.2	-51.9	-48.0	-48.0
Net changes in net debt	CHF mn	0.0	0.0	0.0	0.0	0.0	-50.0	0.0	0.0
Net change of treasury shares	CHF mn	-6.1	-0.8	22.2	-2.2	-4.7	0.0	0.0	0.0
Net cash from financing activities	CHF mn	-56.7	-54.9	-33.6	-42.7	-74.3	-103.2	-49.3	-49.3
FX translation differences	CHF mn	6.9	-19.8	0.9	-9.4	-6.5	0.0	0.0	0.0
Cash flow calculated net change of cash	CHF mn	48.3	-44.2	205.0	-205.5	8.4	-101.3	12.6	12.6

Source: Company data, Baader Helvea Equity Research

COMPANY UPDATE

/BAADER /

Key data

HBM Healthcare Investments

Switzerland

Other financials	
Reuters: HBMN.S	Bloomberg: HBMN SE
Add	
Price on 21-Jun-23	CHF 198.00
Target price	CHF 236.00
High/Low (12M)	CHF 275.00/192.20
Market cap.	CHF mn 1,371

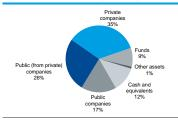
Company profile

HBM Healthcare Investments actively invests in the human medicine, biotechnology, medical technology and diagnostics sectors. The company holds and manages an international portfolio of companies (closed-end fund).

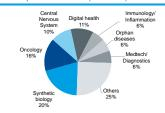
Capital distribution per share



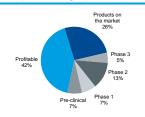
Allocation of assets (Mar-23)



Therapeutic areas (Mar-23)



Development stage (Mar-23)



Source: Company data, Refinitiv, Baader Helvea Equity Research

Analyst: Leonildo Delgado, Ph.D. +41 43 388 9226 LDelgado@helvea.com

FY 31 Mar.	2019/20	2020/21	2021/22	2022/23	2023/24E	2024/25E
Share data		400.00	44.00	22.22	40.05	0.40
EPS reported (CHF)	26.08	108.30	-11.22	-20.98	-10.35	2.42
EPS adjusted (CHF)	26.07	108.31	-11.22	-20.98	-10.35	2.42
Dividend (CHF)	7.50	7.72	12.51	9.70	7.50	6.93
Book value (CHF)	208.51	309.23	285.56	255.02	237.13	232.62
Free cash flow (CHF)	4.41	34.30	-22.07	12.87	0.28	11.36
Avg. no. of shares (mn)	6.9	6.9	7.0	6.9	6.9	6.9
Market cap. (avg./current; CHF mn)	1,324.4	1,886.2	2,296.4	1,371.3	1,371.3	1,371.3
Enterprise value (CHF mn)	1,199.7 2019/20	1,556.8	2,221.6 2021/22	1,288.5	1,339.8	1,327.2 2024/25E
Valuation P/E adj. (x)	7.4	2020/21 2.5	2021/22	2022/23	2023/24E	2024/25E 81.8
P/BV (x)	0.9	0.9	1.2	0.8	0.8	0.9
FCF/EV (%)	2.5	15.3	-6.9	6.9	0.0	5.9
FCF yield (%) (FCF/Mcap.)	2.3	12.6	-6.7	6.5	0.1	5.7
Dividend yield (%)	3.9	2.8	3.8	4.9	3.8	3.5
EV/Sales (x)	5.2	1.7	-59.2	-11.1	-31.6	28.8
EV/EBITDA adj. (x)	6.6	2.1	-29.5	-8.8	-19.0	73.6
EV/EBIT adj. (x)	6.6	2.1	-29.5	-8.8	-19.0	73.6
EV/CE (x)	0.9	0.8	1.2	0.8	0.8	73.0
ROCE/WACC adj. (x)	- 0.0	- 0.0	- 1.2	- 0.0	0.0	
Key company data	2019/20	2020/21	2021/22	2022/23	2023/24E	2024/25E
Sales growth (%)	-11.7	291.9	-104.1	210.8	-63.7	-208.8
EBITDA adj. growth (%)	-12.6	312.4	-110.0	94.1	-51.8	-125.6
EBITDA adj. margin (%)	78.5	82.6	200.7	125.4	166.3	39.1
EBIT adj. margin (%)	78.5	82.6	200.7	125.4	166.3	39.1
Net adj. margin (%)	77.5	82.3	207.9	124.7	169.3	39.1
Free cash flow margin (%)	13.1	26.1	409.0	-76.5	-4.6	170.7
Payout ratio (%)	28.8	7.1	-111.5	-46.3	-72.4	266.2
Gearing (%) (net debt/equity)	-8.7	-15.3	-3.8	-4.7	-1.9	-2.7
Net debt/EBITDA (x)	-0.7	-0.4	1.0	0.6	0.4	-2.5
Equity ratio (x) (equity/total assets)	90.7	84.8	91.2	90.7	92.6	92.5
Capital employed (CHF mn)	1,336.5	2,067.1	1,920.5	1,693.1	1,620.8	0.0
ROCE adj. (%)	13.7	36.4	-3.9	-8.6	-4.3	-
Income statement (CHF mn)	2019/20	2020/21	2021/22	2022/23	2023/24E	2024/25E
Turnover	232.5	911.3	-37.5	-116.5	-42.4	46.1
EBITDA	182.6	752.9	-75.2	-146.1	-70.4	18.0
EBITDA adj.	182.6	752.9	-75.2	-146.1	-70.4	18.0
EBIT	182.6	752.9	-75.2	-146.1	-70.4	18.0
EBIT adj.	182.6	752.9	-75.2	-146.1	-70.4	18.0
EBT	180.1	750.4	-78.0	-145.3	-71.7	18.0
Net profit after minorities	180.1	750.4	-78.0	-145.3	-71.7	18.0
Net profit adj.	180.1	750.4	-78.0	-145.3	-71.7	18.0
Balance sheet (CHF mn)	2019/20	2020/21	2021/22	2022/23	2023/24E	2024/25E
Non-current assets	1,347	2,105	1,947	1,714	1,621	1,577
thereof goodwill	-	-			-	- 440
Current assets	229	429	225	232	131	143
Total assets Shareholders' equity	1,576	2,535 2,149	2,172 1,982	1,946 1,765	1,772 1,641	1,741 1,610
Total equity and liabilities	1,576	2,535	2,172	1,705	1,772	1,741
Net debt	-125	-329	-75	-83	-32	-44
Cash flow (CHF mn)	2019/20	2020/21	2021/22	2022/23	2023/24E	2024/25E
Cash flow from operations	-58.0	-55.4	-167.1	-29.5	-28.1	-11.3
of which change in working capital	0.0	0.0	0.0	0.0	0.0	0.0
Cash flow from investments	88.5	293.1	13.7	118.7	30.0	90.0
of which investment in fixed assets	-	-	-	-	-	-
Free cash flow	30.5	237.7	-153.4	89.1	1.9	78.7
Dividends paid	-51.8	-53.5	-87.0	-67.2	-51.9	-48.0
Cash flow from financing activities	-54.9	-33.6	-42.7	-74.3	-103.2	0.0
Change in cash position	-44.2	205.0	-205.5	8.4	-101.3	12.6

COMPANY UPDATE



HBM Healthcare Investments

Disclaimer

Important Notice and Disclosures pursuant to Art. 20 of the Regulation (EU) No 596/2014 of 16 April 2014 and the Commission Delegated Regulation (EU) 2016/958 of 9 March 2016 and pursuant to Art. 34, 36 and 37 of the Commission Delegated Regulation (EU) No 2017/565 of 25 April 2016

A. GENERAL STATEMENTS

Baader Bank AG is the parent company of Baader Helvea AG and Baader Helvea Limited. Baader Bank AG, Baader Helvea AG and Baader Helvea Limited are collectively referred to as "Baader Helvea Group Europe Companies" below, and each of them is referred to separately as a "Baader Helvea Group Europe Company". Baader Bank AG and its subsidiaries and affiliates, including Baader Helvea AG and Baader Helvea Limited, are collectively referred to below as the "Group Companies" and each of them is referred to separately as a "Group Company".

This "Research Document" was prepared by its named author, who is an employee of a Baader Helvea Group Europe Company (the "Relevant Baader Helvea Group Europe Company"). Responsibility for the client relationship management, the client classification as required under the applicable regulatory laws, suitability assessments and any other legal or regulatory obligations is borne solely by the legal entity that enters into a contractual relationship with the applicable client, except to the extent that applicable law or regulations require another Group Company to share the responsibility in question. This Research Document is intended for clients only of Group Companies.

The recommendations of the Relevant Baader Helvea Group Europe Company are based on information that has been diligently compiled by the Relevant Baader Helvea Group Company and is partially based on publicly available sources of third parties (including data supplied by AlphaValue S.A., a cooperation partner of Baader Bank AG) believed to be reliable. Neither Baader Bank AG nor any other Group Company warrants the accuracy or completeness of such information of third parties. All estimates and opinions included herein represent the independent judgment of the responsible analyst(s) named in this Research Document as of the date of publication of this Research Document.

The Relevant Baader Helvea Group Europe Company reserves the right to modify the views expressed herein at any time without notice and the right not to update this information and to discontinue coverage of the company that is the subject of this Research Document without notice.

No representation or warranty, express or implied, is made as to the accuracy, completeness or fairness of the information and opinions contained in this document. To the extent legally permissible, neither the Relevant Baader Helvea Group Europe Company, any other Group Company, any of their respective authorized representatives or employees nor any other person accepts any liability whatsoever for any loss arising from any use of this Research Document or its contents or otherwise arising in connection therewith.

This Research Document (i) is for information purposes only, (ii) does not constitute or form part of any offer for sale or subscription of or solicitation of any offer to buy or subscribe for any financial instrument, money market or investment instrument or any security, (iii) is not intended as an offer for sale or subscription of or solicitation of an offer to buy or subscribe for any financial instrument, money market or investment instrument or any security and (iv) is not an advertisement thereof

This Research Document is being distributed by electronic and ordinary mail to professional investors, who are expected to make their own investment decisions without reliance on any analysis in this Research Document. The investment opportunities discussed in this Research Document may not be suitable for certain investors, depending on their specific investment objectives, their timetable for investment or their overall financial situation, and this Research Document is not a substitute for advice from investment and tax advisors. Investors must make their own determination of the appropriateness of an investment in any instruments referred to herein based on the merits and risks involved, their own investment strategy and their legal, fiscal and financial position. As this Research Document does not constitute a direct or indirect investment recommendation, neither this Research Document nor any part of it should be construed as establishing, or be relied on in connection with or act as an inducement to enter into, any contract or commitment whatsoever.

The investments discussed herein may fluctuate in price or value and may result in losses. Changes in rates of exchange may have an adverse effect on the value of investments. Furthermore, past performance is not indicative of future results. In particular, the risks associated with an investment in the relevant financial, money market or investment instrument or securities are not explained here in their entirety.

This Research Document has been exclusively prepared for the party who receives the Research Document from the Relevant Baader Helvea Group Europe Company or, as the case may be, their U.S. affiliate, Baader Helvea Inc., and does not establish any liability whatsoever vis-à-vis any third party. Transmission or reproduction of this Research Document without prior written consent from the Relevant Baader Helvea Group Europe Company or, as the case may be, their U.S. affiliate, Baader Helvea Inc., is not permitted, unless explicitly approved in writing by the Group Company disseminating the Research Document to the initial receiver. In the event of any approved disclosure or dissemination of the Research Document, the initial receiver is required to obtain prior confirmation from any third party to whom it discloses or transmits the Research Document that it may not rely on the Research Document in whole or in part and that no liability of any Group Company will be established vis-à-vis the third party and that it may not disclose or transmit the Research Document to any other third party.

Any party receiving the Research Document is responsible for the compliance with the laws applicable to the reception and, as applicable, the disclosure or transmission of the Research Document, particularly the requirements under Directive 2014/65/EU (MiFID II) and Regulation (EU) no. 596/2014, the regulations promulgated thereunder and the national laws implementing such laws, and none of the Group Companies may be held liable for any non-compliance with such laws.

This Research Document was completed at 01:17 PM (CEST) on 22-06-2023.

Copyright ©: Published by the Relevant Baader Helvea Group Europe Company. Disseminated by Baader Bank AG or on its behalf by Baader Helvea Inc., Baader Helvea AG or Baader Helvea Limited.

Germany: Baader Bank AG is a stock corporation (*Aktiengesellschaft*) organized under the laws of the Federal Republic of Germany with its principal place of business in Munich. It is registered with the District Court (Amtsgericht) in Munich under No. HRB 121537 and supervised by the German Financial Supervisory Authority (*Bundesanstalt für Finanzdienstleistungsaufsicht – BaFin*), Marie-Curie-Strasse 24-28, 60439 Frankfurt am Main and Graurheindorfer Strasse 108, 53117 Bonn. The value added tax identification number of Baader Bank AG is DE 114123893.

Switzerland: Baader Helvea AG is a corporation organized under the laws of Switzerland with its principal place of business in Zurich. It is registered with the Zurich commercial registry under No. CH-110.356.568. Baader Helvea AG is authorized and regulated as a Securities Dealer by the Swiss Financial Market Supervisory Authority ("FINMA").

United Kingdom: Baader Helvea Limited is a limited company incorporated under the laws of England and Wales with its registered office at 5 Royal Exchange Buildings, London, EC3V 3NL. It is registered with Companies House under the company number 04935018. Baader Helvea Limited is authorized and regulated in the United Kingdom by the Financial Conduct Authority ("FCA"), 25 North Colonnade, London E14 5HS with the firm reference number 400056. There are no branches or related entities of Baader Helvea Limited that are also regulated by the FCA.

COMPANY UPDATE



HBM Healthcare Investments

B. POTENTIAL INTERESTS OR CONFLICTS OF INTERESTS

Art. 20 of the Regulation (EU) No 596/2014 of 16 April 2014 in conjunction with Articles 5 and 6 of the Commission Delegated Regulation (EU) 2016/958 of 9 March 2016 requires Baader Bank AG to disclose relationships and circumstances that may reasonably be expected to impair the objectivity of the Research Document, including interests or conflicts of interest with respect to the company that is the subject of this Research Document ("**Key Factors**". The following Key Factors also include any interests or conflicts of interest of any person belonging to the Group Companies that are (i) known, or reasonably expected to be known, to the persons involved in the production of the Research Document; (ii) known to persons who, although not involved in the production of the Research Document, have or could reasonably be expected to have, access to the Research Document prior to its completion, or (iii) of any person closely associated with the named author of the Research Document.

Therefore, Key Factors that may apply regarding the company that is the subject of this Research Document are designated below under "Applicable Key Factors," followed by a list of all Key Factors specified by the aforementioned requirements. Please note that the list of specified Key Factors is for explanatory purposes only and that only the Key Factors designated under "Applicable Key Factor(s)" are present with respect to the company that is the subject of this Research Document.

Applicable Key Factors

Company Key
HBM Healthcare Investments 4, 11

Key Factors Specified by Art. 5 and 6 of the Commission Delegated Regulation (EU) No. 2016/958 of 9 March 2016

- Key 1: The Relevant Baader Helvea Group Europe Company, any other Group Company or the responsible analyst(s) named in this report own a net long or short position exceeding the threshold of 0.5 of the total issued share capital of the company that is the subject of the Research Document, calculated in accordance with Article 3 of Regulation (EU) No 236/2012 and with Chapter III and IV of Commission Delegated Regulation (EU) No 918/20127.
- Key 2: The company that is the subject of the Research Document owns 5 or more in the total issued share capital of the Relevant Baader Helvea Group Europe Company or of any of the Group Companies.
- Key 3: The Relevant Baader Helvea Group Europe Company or any other Group Company has been lead manager or co-lead manager over the previous 12 months of any publicly disclosed offer of financial instruments of the company that is the subject of the Research Document.
- Key 4: The Relevant Baader Helvea Group Europe Company or any other Group Company is a market maker or liquidity provider in the financial instruments of the company that is the subject of the Research Document.
- Key 5: The Relevant Baader Helvea Group Europe Company or any other Group Company is party to an agreement with the company that is the subject of the Research Document relating to the provision of services of investment firms set out in Sections A and B of Annex I of Directive 2014/65/EU of the European Parliament and of the Council.
- Key 6: The Relevant Baader Helvea Group Europe Company or any other Group Company is party to an agreement with the company that is the subject of the Research Document relating to the production of the Research Document.
- Key 7: Employees of the Relevant Baader Helvea Group Europe Company and/or of a Group Company (including the responsible analyst(s) named in this report or persons closely associated with them) are members of the board of directors of the company (or equivalent management and supervisory organs under applicable law) that is the subject of this Research Document. Members of the board of directors (or equivalent management and supervisory organs under applicable law) of the company that is the subject of this Research Document sit on the management board and/or supervisory board of Baader Bank AG or any other Group Company.
- Key 8 The Relevant Baader Helvea Group Europe Company or any other Group Company owns more than 1 of the capital stock in the company that is the subject of this Research Document.
- Key 9 The responsible analyst(s) named in this report or persons closely associated with them own a significant amount or at least 0.1 of the capital stock of, or otherwise has a financial interest (including options, rights, warrants, futures) in, the company that is the subject of this Research Document.
- Key 10: The responsible analyst(s) named in this report disclosed a draft of the analysis set forth in this Research Document to the company that is the subject of this Research Document for fact reviewing purposes and changes were made to this Research Document before publication.
- Key 11: The Research Document has been prepared by the Relevant Baader Helvea Group Europe Company or any other Group Company as part of a research program commissioned by a stock exchange.

In addition, the following relationships and circumstances may reasonably be expected to impair the objectivity of the Research Document, including interests or conflicts of interests, on the part of the Relevant Baader Helvea Group Europe Company or on the part of any natural or legal person working for the Relevant Baader Helvea Group Europe Company under a contract or on the part of any person belonging to the Group Companies, or on the part of any person closely associated with them:

Baader Bank AG, the Relevant Baader Helvea Group Europe Company and/or any other Group Company and/or employees or clients thereof may (i) hold significant open derivative positions in the securities of the company that is the subject of this Research Document which are not delta-neutral, or (ii) from time to time take positions in, and may purchase and/or sell the securities or related financial instruments as principal or agent, of the company that is the subject of this Research Document or of affiliates or other related parties of the company that is the subject of this Research Report.

C. RECOMMENDATIONS, RATINGS AND EVALUATION METHODOLOGY

A list of all of our Research Documents on any financial instrument or issuer that were disseminated during the preceding 12-month period is available to our clients under http://www.baaderbank.de/disclaimer_research.html.

CompanyDateRatingCurrency Target priceClosing price as of
270.00Analyst
227.00Analyst
04-Nov-22HBM Healthcare Investments 07-Nov-22AddCHF270.00227.0004-Nov-22Leonildo Delgado, Ph.D.

The ratings and the target prices in the Research Documents shown above are valid until (i) the publication of a revised Research Document on the Company that is the subject of the Research Document, or (ii) the discontinuation of coverage of the Company that is the subject of the Research Document.

COMPANY UPDATE



HBM Healthcare Investments

Rating categories:

The following is an explanation of the ratings, if any, included in this document.

Expected total return based on forecast dividend and 12-month price targets.

Rating	Upside/downside to the target price
Buy	>20
Add	5 -20
Reduce	-10 to 5
Sell	<-10

Research ratings key:

There are four possible ratings: Buy, Add, Reduce or Sell.

Examples of certain ratings:

Buy: A company that the analyst(s) named in this report deem(s) higher risk with a forecast dividend yield of 5 and price appreciation potential of 16, generating a forecast total return of 21 over 12 months.

Reduce: A company with a forecast dividend yield of 7 and price appreciation potential of -5 , generating a forecast total return of +2 over 12 months.

We use three further categorizations for stocks in our coverage:

Restricted: A rating and/or financial forecast and/or target price is not disclosed due to compliance or other regulatory considerations such as blackout period or conflict of interest.

Coverage in transition: Due to changes in the research team, the disclosure of a stock's rating and/or target price and/or financial information are temporarily suspended. The stock remains in the research universe and disclosures of relevant information will be resumed in due course. **Not rated:** Suspension of coverage.

Valuation methodology

Company valuations are based on the following general valuation methods: Multiple-based models, peer-group comparisons, discount models, break-up value approaches, asset-based valuation methods as well as economic profit based models. Furthermore, recommendations are also based on the economic profit approach. Valuation models (including the underlying assumptions) are dependent on macroeconomic factors such as interest rates, exchange rates and raw material prices, and on assumptions about the economy. Furthermore, market sentiment affects the valuation of companies. The valuation is also based on expectations that might change rapidly and without notice, depending on developments specific to individual companies or industries. Our analysts' recommendations and target prices are derived from the models we use and might therefore change as a result of the use or development of different models. Our analysts' investment ratings generally relate to a 12-month horizon. They are, however, also subject to market conditions and can only represent a snapshot. The ratings may in fact be achieved more quickly or slowly than expected and therefore a rating may need to be revised upward or downward. Further information on the valuation methodology can be found under http://www.baaderbank.de/valuation_methodology.html.

Frequency of reports and updates

It is intended that each company with respect to which we issue a Research Document will be covered at least once a year, as well as in the event of important developments and/or changes in our recommendation.

D. DECLARATION OF RESPONSIBLE ANALYST(S)

The analyst(s) named in this report certify that: (1) the views expressed in this Research Document accurately reflect their own personal views about any or all of the subject securities referred to in this Research Document, (2) no part of their compensation was, is or will be, directly or indirectly, related to the specific recommendation or views expressed in this Research Document and (3) no part of their compensation is directly tied to transactions in services of the Relevant Baader Helvea Group Europe Company's set out in Sections A and B of Annex I of Directive 2014/65/EU or other types of transactions the Relevant Baader Helvea Group Europe Company or any other Group Company performs, or to trading fees that the Relevant Baader Helvea Group Europe Company or any other Group Company performs. Such services include, *inter alia*, execution of orders on behalf of clients and on own account; portfolio management and investment advice; placing and underwriting of financial instruments; operation of multi-trading facilities or organized trading facilities and ancillary services with respect to the mentioned services.

E. ANALYSTS' OPINIONS ONLY

This Research Document reflects the assumptions, views and analytical methods of the analyst(s) named in this report and does not constitute the investment policy of the Relevant Baader Helvea Group Europe Company or any other Group Company.

F. ORGANIZATIONAL ARRANGEMENTS TO AVOID AND PREVENT CONFLICTS OF INTEREST

In order to proactively prevent conflicts of interest, Baader Bank AG and its Group Companies have established a compliance program. Such compliance program includes, among other things, a conflicts of interest policy and other measures to ensure compliance in particular with Article 16 (3) of Directive 2014/65/EU of 15 May 2014 and Articles 34 (3) and 37 of Commission Delegated Regulation (EU) No 2017/565 of 25 April 2016. Such measures shall ensure confidentiality and separation of information between individuals, groups and departments of Group Companies which otherwise may be exposed to conflicts of interest, particularly by virtual and physical barriers (so-called "Chinese walls"), independence of the analysts (which also include a remuneration system designed to avoid inadequate monetary incentives for analysts) as well as independence of the Research Document and recommendations themselves. The compliance program is monitored and periodically reviewed by the compliance department of Baader Bank AG and/or its Group Companies.

Furthermore, the Baader Helvea Group Europe Companies do not allow analysts and other relevant persons to engage in transactions that include financial instruments of companies on which they issue recommendations, or related financial instruments. However, analysts, like other staff, may hold financial instruments or related financial instrument in other companies that Baader Bank AG and its Group Companies cover. This is subject to strict compliance with internal rules governing own-account trading by staff members and third parties acting for the account of such staff members, including the authorization by the compliance department of Baader Bank AG and/or its Group Companies. The Baader Helvea Group Europe Companies are satisfied that their internal policy on transactions in financial instruments and related instruments does not compromise the objectivity of analysts in issuing recommendations.

The Baader Helvea Group Europe Companies and their research analysts are not aware of any actual, material conflict of interest not disclosed above at the time of distribution of this Research Document.

From time to time, sales staff may express their own personal views that depart from the research recommendation expressed in this Research Document. Both these views do not necessarily reflect the thoughts or opinions of Baader Bank AG or its Group Companies. Also sales staff's views may be based on factors, time frames and other parameters that differ from those upon which analysts base their research. Moreover, the views of our sales staff are ordinarily provided to particular clients, which may have different, specific and shorter-term investment needs and strategies.

COMPANY UPDATE



HBM Healthcare Investments

G. ADDITIONAL REQUIRED DISCLOSURES UNDER THE LAWS OF JURISDICTIONS SET FORTH BELOW

It cannot be excluded that Baader Bank AG or a Group Company, one of their products or any of their employees have a long or short position or deal as principal or agent in any of the securities issued by or linked to the company that is the subject of this Research Document or provide advisory or other services to it.

Opinions expressed herein may differ or be contrary to those expressed by other business areas of Baader Bank AG or of any of its Group Companies as a result of using different assumptions.

Notice to Recipients in Australia

This Research Document may only be distributed by the Group Companies which are authorized to provide financial services in Australia – Baader Helvea Limited and Baader Bank AG. Baader Bank AG discloses that it: (i) is exempt from the requirement to hold an Australian financial services license under the Australian Corporations Act 2001 ("Corporations Act") in respect of financial services provided in Australia, and (ii) is regulated by Bundesanstalt für Finanzdienstleistungsaufsicht of Germany (BaFin) under German laws, which differ from Australian laws. Baader Helvea Limited discloses that it: (i) is exempt from the requirement to hold an Australian financial services license under the Corporations Act in respect of financial services provided in Australia (ii) is authorized and regulated by the Financial Conduct Authority of the United Kingdom (FCA) under UK laws which differ from Australian laws.

This Research Document is intended only for wholesale clients referred to in Section 761G of the Corporations Act who are also either professional or sophisticated investors for the purposes of Section 708(8) and (11) of the Corporations Act, and only to those persons who receive this Research Document (electronically or otherwise) in Australia ("Wholesale Clients"). Persons who are not Wholesale Clients may not act upon or rely on the information contained in this Research Document. Any investment or investment activity to which this Research Document relates is available only to Wholesale Clients and will be engaged in only with Wholesale Clients. You should speak to your legal advisor to confirm whether you are a Wholesale Client.

This Research Document has not been and will not be lodged with the Australian Securities and Investments Commission. This Research Document is not a product disclosure statement, prospectus or other disclosure document for the purposes of the Corporations Act. The information contained in this Research Document is general information only.

Notice to Recipients in Austria

This Research Document serves information purposes only and does not constitute investment advice nor an investment recommendation and shall not be regarded as solicitation or an offer in particular for purposes of the EU prospectus directive and the corresponding Austrian implementing statute, the Austrian Capital Markets Act ("KMG") to purchase or sell any of the investment instruments mentioned herein. The illustrations, analyses and conclusions are of general nature only. This Research Document is directed solely to qualified investors ("qualifizierte Anleger") within the meaning of Section 1 Paragraph 1 Subparagraph 5a KMG.

Notice to Recipients in Canada

This Research Document is directed to persons in Canada who are "permitted clients" of a Group Company, as such term is defined National Instrument 31-103 – Registration Requirements, Exemptions and Ongoing Registrant Obligations ("NI 31-103"). No Group Company is registered as a broker-dealer with any securities commission or similar regulatory authority in Canada, and therefore they are each restricted to activities permitted in Canada in compliance with the requirements and conditions of the international dealer exemption under NI 31-103, which include, except in limited circumstances, trading with or on behalf of "permitted clients" in foreign securities (including a security issued by an issuer formed under the laws of a foreign jurisdiction). The jurisdictions in which the head office or principal place of business of each Group Company is located are outside of Canada. All or substantially all of the assets of the Group Company are situated outside of Canada. Accordingly, there may be difficulty enforcing legal rights against the Group Company due to the foregoing.

This Research Document is not, and under no circumstances is to be construed as, a general solicitation of an offer to buy, an offer to sell or a public offering of the securities described herein in Canada or any province or territory thereof. Any offer or sale of the securities referred to in this Research Document in Canada will comply with applicable securities laws in Canada concerning the subscription, purchase, holding and resale of the securities. The company that is the subject of this Research Document may not be subject to Canadian reporting and/or other requirements under applicable securities laws in Canada. Available information regarding the company that is the subject of this Research Document may be limited, and that company may not be subject to the same auditing and reporting standards as reporting issuers in Canada.

Under no circumstances is the information contained in this Research Document to be construed as investment advice in any province or territory of Canada, and such information is not tailored to the needs of the recipient. No securities commission or similar regulatory authority in Canada has reviewed or in any way passed upon these materials, the information contained herein or the merits of the securities described herein, and any representation to the contrary is an offence.

Notice to Recipients in Guernsey

None of the Group Companies are licensed by the Guernsey Financial Services Commission ("GFSC") under the Protection of Investors (Bailiwick of Guernsey) Law, 1987, as amended (the "POI Law") to carry on controlled investment business in Guernsey. This Research Document is not being, and may not be, circulated or made available to, or directed at, any person in the Bailiwick of Guernsey to the extent that doing so constitutes carrying out a restricted activity (including promotion, subscription, registration, dealing, management, administration, advising or custody) in, or from within, the Bailiwick of Guernsey.

Notice to Recipients in Israel

This Research Document is directed only to "Qualified Clients" in Israel, as such term is defined in the Regulation of Investment Advice, Investment Marketing and Investment Portfolio Management Law, 1995 (the "Law"). None of the Group Companies holds a license under the Law, or the insurance required of licensed Investment Advisers under the Law. The "Potential Conflicts of Interests" section of this disclaimer includes a list of the categories of securities and financial assets/instruments with respect to which the Group Companies may have linkage or that are deemed to be preferred by the Group Companies.

Notice to Recipients in Japan

None of the Group Companies is registered as a Financial Instruments Business Operator under the Financial Instruments and Exchange Act of Japan (Act No. 25 of 1948, as amended, the "FIEA"). This Research Document may be distributed only to certain professional investors who are the addressees of our email pursuant to an exemption from the registration requirements of, and otherwise in compliance with the FIEA and other relevant laws and regulations of Japan.

Notice to Recipients in Jersey

None of the Group Companies are licensed by the Jersey Financial Services Commission under the Financial Services (Jersey) Law 1998, as amended (the "FSJL") to carry on financial service business in Jersey. To the extent this Research Document contains investment advice for the purposes of the FSJL, the Group Companies are relying on the Financial Services (Investment Business (Overseas Persons – Exemption)) (Jersey) Order 2001.

COMPANY UPDATE



HBM Healthcare Investments

Notice to Recipients in the Principality of Monaco

This Research Document may only be offered or distributed, directly or indirectly, to Monaco banks duly licensed by the French "Autorité de Contrôle Prudentiel et de Résolution" and fully licensed financial service provider companies regulated by the "Commission de Contrôle des Activités Financières". The Recipients declare being perfectly fluent in English and expressly waive the possibility of a French translation of this Research Document: Les destinataires du présent document reconnaissent être à même d'en prendre connaissance en langue anglaise et renoncent expressément à une traduction française.

Notice to Recipients in New Zealand

This Research Document may only be distributed by Baader Helvea Limited and Baader Bank AG to wholesale clients as defined in section 5C (Wholesale Clients) of the Financial Advisers Act 2008 (NZ) (FAA). Both Baader Helvea Limited and Baader Bank AG can (i) provide financial adviser services to Wholesale Clients as exempt providers, and (ii) provide broking services under the FAA to persons who are Wholesale Clients and, to the extent that the broking services comprise custodial services as defined in the FAA, are also persons falling within the categories set out in clause 11 of the Financial Advisers (Custodians of FMCA Financial Products) Regulations 2014. Persons who are not Wholesale Clients (as referred to in the FAA) may not act upon or rely on the information contained in this Research Document. Any investment or investment activity to which this Research Document relates is available only to Wholesale Clients and will be engaged in only with Wholesale Clients. You should speak to your legal advisor to confirm whether you are a Wholesale Client.

Baader Bank AG discloses that it is regulated by Bundesanstalt für Finanzdienstleistungsaufsicht of Germany (BaFin) under German laws, which differ from New Zealand laws. Baader Helvea Limited discloses that it is authorized and regulated by the Financial Conduct Authority of the United Kingdom (FCA) under UK laws which differ from New Zealand laws. Neither Baader Helvea Limited nor Baader Bank AG are required to be registered under the Financial Service Providers (Registration and Dispute Resolution) Act 2008 (NZ) (FSPR) due to the territorial scope of the FSPR.

This Research Document has not been and will not be lodged with the New Zealand Registrar of Financial Service Providers. This Research Document is not a product disclosure statement for the purposes of the Financial Markets Conduct Act 2013 (NZ) nor an investment statement or prospectus for the purposes of the Securities Act 1978 (NZ). The information contained in this Research Document is general information only.

Notice to Recipients in South Africa

Baader Helvea Limited is exempted from the provisions of the Financial Advisory and Intermediary Services Act, 2002 (FAIS) and is not a registered financial services provider in terms of FAIS. Baader Helvea Limited will provide clients with confirmation of the exemption on request.

Notice to Recipients in Switzerland

This document has been prepared without regard to the disclosure standards for prospectuses under art 652a or art 1156 of the Swiss Federal Code of Obligations ("CO"), the Swiss Federal Act on Collective Investment Schemes ("CISA") or the disclosure rules of any stock exchange or regulated trading facility in Switzerland, and does neither constitute a prospectus under such laws, nor a similar communication within the meaning of art 752 CO, nor a simplified prospectus under the CISA.

Notice to Recipients in Taiwan

None of the Group Companies is licensed by the Financial Supervisory Commission ("FSC") of Taiwan to conduct the securities advisory or consulting business in Taiwan, The distribution of this Research Document from the jurisdiction outside of Taiwan has not been registered with or approved by the FSC. Neither this Research Document nor the information contained in it is an offer or is intended to be an offer to make with any person, or to induce or attempt to induce any person to enter into or to offer (or intent to offer) to enter into any agreement for or with a view to acquiring, disposing of, subscribing for or underwriting securities.

Notice to Recipients in the United Kingdom

This communication is directed to persons in the United Kingdom who (i) are reasonably believed to be such persons as are described in Article 19 ("investment professionals") or Article 49(2)(a) to (d) ("high net worth companies, unincorporated associations, etc.") of the United Kingdom Financial Services and Markets Act 2000 (Financial Promotion) Order 2005 or (ii) are persons to whom it may otherwise lawfully be communicated (all such persons together being referred to as "relevant persons"). Persons who are not relevant persons may not act upon or rely on the information contained in this communication. Any investment or investment activity to which this communication relates is available only to relevant persons and will be engaged in only with relevant persons.

Notice to Recipients in the United States

This Research Document has been prepared outside the United States by a Baader Helvea Group Europe Company (the "Preparing Group Company"). Neither the Preparing Group Company nor any other Baader Helvea Group Europe Company is registered with the U.S. Securities and Exchange Commission as a broker-dealer in the United States or a member of the Financial Institutions Regulatory Authority ("FINRA"). Baader Helvea Inc. (a Group Company that is a registered U.S. broker-dealer and a member of FINRA) did not contribute to the preparation of this Research Document. This Research Document has been prepared and reviewed by research analysts employed by the Preparing Group Company, who are not associated persons or employees of Baader Helvea Inc., are not registered or qualified as research analysts with FINRA, and are not subject to FINRA rules.

This Research Document may be distributed in the United States only:

- 1. by a Baader Helvea Group Europe Company to "major US institutional investors" (as defined in, and pursuant to the exemption provided by, Rule 15a-6 under the U.S. Securities Exchange Act of 1934. Neither any Baader Helvea Group Europe Company nor any major US institutional investor receiving this Research Document may distribute it to any other person in the United States; or
- 2. as affiliate research by Baader Helvea Inc. When distributing this Research Document in the United States as affiliate research, Baader Helvea Inc. accepts responsibility under applicable U.S. laws and regulations (including FINRA Rule 2711) for its content. Additional information on this report is available upon request from Baader Helvea Inc.

Regardless of whether this Research Document is distributed by a Baader Helvea Group Europe Company or by Baader Helvea Inc., orders utilizing the services of the Group Companies for the purchase or sale of the securities that are the subject of this Research Document may be given only to Baader Helvea Inc.

Other Jurisdictions

The distribution of this Research Document in any other jurisdiction may be restricted by law, and persons into whose possession this Research Document comes should inform themselves about, and observe, any such restrictions. This Research Document is not directed to, or intended for distribution to or use by, any person or entity that is a citizen or resident of, or located in, any locality, state, country or other jurisdiction where such distribution, publication, availability or use would be contrary to law or regulation.

For additional important legal information, please visit the following link: http://www.baaderbank.de/disclaimer_research.html.

COMPANY UPDATE

HBM Healthcare Investments

Contacts

Markus Mayer

Head of Research +49 89 5150 1818

markus.mayer@baaderbank.de

EQUITY RESEARCH

Canita	I Good	c

Capital Goods (Switzerland) Emrah Basic, CFA +41 43 388 9250 ebasic@helvea.com Capital Goods (Switzerland) Michael Roost +41 43 388 9261 mroost@helvea.com

Christian Obst, CEFA Capital Goods +49 89 5150 1805 christian.obst@baaderbank.de Capital Goods (Germany) Peter Rothenaicher +49 89 5150 1817 peter.rothenaicher@baaderbank.de

Chemicals Markus Mayer +49 89 5150 1818 markus.mayer@baaderbank.de

Andreas von Arx +41 43 388 9257 avonarx@helvea.com Konstantin Wiechert +41 43 388 9213 kwiechert@helvea.com

Consumer

Consumer Durables / Volker Bosse, CEFA +49 89 5150 1815 volker.bosse@baaderbank.de

Food Retail / Non-Food Retail Co-Head Equity Research +41 43 388 9257 Food & Beverages Andreas von Arx avonarx@helvea.com

Financial Services Gerhard Schwarz, CEFA gerhard.schwarz@baaderbank.de +49 89 5150 1812

Andreas von Arx +41 43 388 9257 avonarx@helvea.com

Metals & Mining Christian Obst, CEFA +49 89 5150 1805 christian.obst@baaderbank.de

Pharma Leonildo Delgado, PhD +41 43 388 9226 Idelgado@helvea.com Konstantin Wiechert +41 43 388 9213 kwiechert@helvea.com

Real Estate Andre Remke, CFA +49 89 5150 1816 andre.remke@baaderbank.de

Co-Head Equity Research avonarx@helvea.com Andreas von Arx +41 43 388 9257

Technology Software / IT Services / Support Services Knut Woller, CEFA +49 89 5150 1807 knut.woller@baaderbank.de

Christian Obst, CEFA christian.obst@baaderbank.de Transport +49 89 5150 1805

Utilities Andreas von Arx +41 43 388 9257 avonarx@helvea.com

EQUITY STRATEGY Gerhard Schwarz, CEFA +49 89 5150 1812 gerhard.schwarz@baaderbank.de

Head of Equity Strategy

EQUITY SALES

Zurich

+49 69 1388 1357 +49 89 5150 1990 Frankfurt Munich +44 20 7054 7100 London Munich +49 89 5150 1850

DERIVATIVES SALES

EQUITY SALES TRADING

Frankfurt +49 69 1388 1355 London +44 20 7054 7100 Munich +49 89 5150 1870 New York +1 212 935 5150 Zurich +41 43 388 9200

For North American clients:

New York +1 212 935 5150

+41 43 388 9200

PUBLICATION ADDRESSES

Baader Bank AG Baader Helvea AG **Equity Research Equity Research** Talstrasse 9 Weihenstephaner Strasse 4

85716 Unterschleissheim, Germany 8001 Zurich, Switzerland

T +49 89 5150 1810 T +41 43 388 9250